




High Resolution for 01005in Chips


X-RAY INSPECTION

TR7600 SII FEATURES


Defect Symptom Images



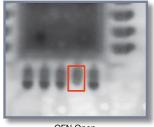
BGA Head-In-Pillow




BGA Void




Bridging



QFN Open



Press Fit Pin Defect



Solder Ball

Line Speed 3D X-ray Solution

TRI has worked with mission critical equipment makers to design the TR7600 SIII - a line speed 3D CT X-ray solution for SMT lines around the world.

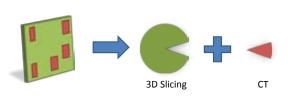
Combining the industry's fastest X-ray imaging, a new robust hardware platform and a redesigned intuitive software, TRI introduces the next generation inspection platform to ensure the quality of every produced PCB.

The Winning Inspection Strategy


- Ultra high speed 3D imaging
- Selective planar CT inspection
- Automatic defect evaluation
- Intuitive programming and fine tuning
- Large PCB support

Peak 3D Inspection Efficiency

TRI's combination of 3D slicing and Planar CT allows TR7600 SIII to deliver shortest cycle times and leading inspection coverage. The combined strategy reliably inspects multi layer PCBs, overlapping components , THDs and high-density connectors.




TR7600 SIII Series Inspection Time Comparison (255x245 mm sample, internal comparison)

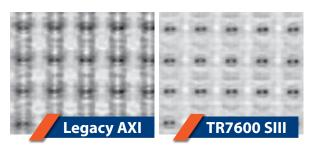


Enhanced Defect Detection

Advanced inspection algorithms analyze both 3D slice images and Planar CT 3D data for reliable inspection results. With access to volumetric 3D information, the TR7600 SIII can directly verify solder and void volume, as well as examine complex 3D structures found on many new PCB assemblies. TRI's intelligent fine tuning assistant helps intuitively adjust inspection parameters for stable and dependable inspection.



Solder voiding inspection and analysis using 3D and CT images



TR7600 SIII delivers improved 3D image quality for shielded components and high-density connectors


3D CT Inspection Optional Upgrade

Enhanced 3D inspection with planar CT imaging can recreate a complete 3D model of each solder joint, enabling clear analysis of shape irregularities, head-in-pillow and voiding problems. Vertical crosssection CT images help with reliable visual review of borderline and buried solder joints.



Enhanced Defect Visualization with CT

CT data processing helps clearly visualize solder defects such as voiding, bridging and deformities.



3D CT displays solder joints and defects in much more detail than traditional 3D X-ray slicing

Eliminate Board Warp Issues

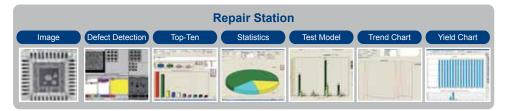
The TR7600 SIII use multiple laser sensors to accurately measure any PCB assembly deformation and automatically adjusts component inspection parameters to compensate for local board warpage. This ensures reliable inspection of the most complex boards with overlapping and multilayered components and heavy press-fit connectors.

Designed for Operator Safety

Designed with safety in mind, TRI's AXI systems have a number of failsafe features preventing injury or board damage. Full lead shielding prevents harmful exposure in everyday use and reduces X-ray leakage below background radiation levels of 0.5 µSv/hr. The certified safety design conforms to USFDA Code of Federal Regulations Title 21, Part 1020.40.

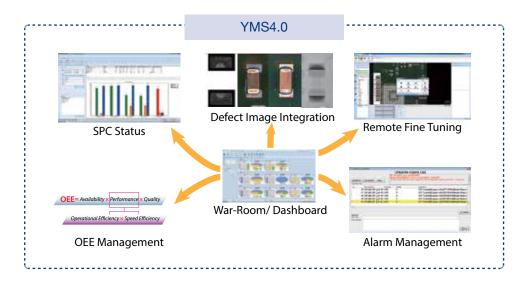
Repair Station

The TR7600 SIII collect a wide range of inspection data to offer instantaneous process monitoring and analysis. This integrated approach offers clear statistical feedback that improves defect management and enhances the efficiency of the inspection process.

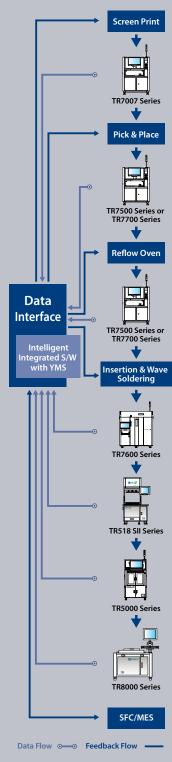


Industry 4.0 Production Line Integration

YMS 4.0 lets TRI inspection solutions interface and share inspection data with the shop floor system and other inspection machines. With the central console an operator can control, track, analyze and optimize the inspection process across the entire production line and obtain real actionable data to optimize production guality in the Industry 4.0 environment.



Yield Management System



- Inspection results and data integration
- Real time SPC and production yield management
- Quality reports and closed loop tracking
- Support defect component analysis and improvements
- Knowledge Management (KM)
- Productivity and Quality Management

SPECIFICATIONS

X-Ray & Imaging System

X-ray Source	130 kV max (user adjustable)
Image Resolutions	7 μm,10 μm,15 μm , 20 μm (3 settings factory configured)
Camera	Ultra-high speed line-scan cameras

Inspection Functions

Component Level Defects	Missing, Misalignment, Tombstone, Billboard, Tantalum Polarity, Rotation, Floating
Joint Level Defects	Insufficient/Excess Solder, Bridging, Open, Solder Ball, Non-wetting, Void, Lifted Lead

X-Y Table & Control

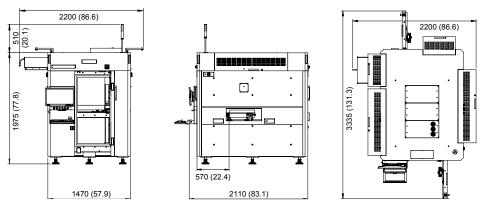
High-precision ballscrew + AC servo with motion controller X-Y Axis Resolution 1 μm

PCB & Conveyor System

Max. PCB Size	900 x 460 mm (35.4 x 18.1 in.)
PCB Thickness	0.6 - 7 mm
PCB Transport Height	880 - 920 mm (34.6 - 36.2 in.)*
Max. PCB Weight	12 kg (26 lbs)
PCB Carrier/Fixing	Step motor driven conveyor & pneumatic clamping
Clearance	······································
Top 20 μm	50 mm (1.97 in.)
15 µm	30 mm (1.18 in.)
10 µm	15 mm (0.59 in.)
7 µm	7 mm (0.28 in.)
Bottom	70 mm (2.75 in.)
Edge	3 mm (0.11 in.) [5 mm (0.20 in.) optional]

* SMEMA Compatible

Dimensions



Unit: mm (in.)

(F

Weight	3850 kg (8488 lbs)
Power Requirement	200 - 240 VAC single phase, 50/60 Hz, 4 kVA
Air Requirement	72 psi - 87 psi (5 - 6 bar)

Optional Accessories

Barcode Scanner, Repair Station, Offline Editor & Yield Management System (YMS 4.0), YMS Lite, CAD Convertor, CT Imaging

TRI has a patent in System and Method for Laminography Inspection

Specifications are subject to change without notice. Content may not be used as acceptance criteria. All trademarks are the property of their owners.

TRI INNOVATION®

The absence of a product or service name or logo from this list does not constitute a waiver of TRI's trademark or other intellectual property rights concerning that name or logo. All other trademarks and trade names are the property of their owners.

Test Research, Inc.

Headquarters

7F., No.45, Dexing West Rd., Shilin Dist., Taipei City 11158, Taiwan TEL: +886-2-2832-8918 FAX: +886-2-2831-0567 E-Mail: sales@tri.com.tw http://www.tri.com.tw

Linkou, Taiwan

No.256, Huaya 2nd Rd., Guishan Dist., Taoyuan City 33383, Taiwan TEL: +886-2-2832-8918 FAX: +886-3-328-6579

Hsinchu, Taiwan

7F., No.47, Guangming 6th Rd., Zhubei City, Hsinchu County 30268, Taiwan TEL: +886-2-2832-8918 FAX: +886-3-553-9786

Shenzhen, China

5F.3, Guangxia Rd., Shang-mei-lin Area, Fu-Tian Dist., Shenzhen, Guangdong, 518049, China TEL: +86-755-83112668 FAX: +86-755-83108177 E-mail: shenzhen@cn.tri.com.tw

Suzhou, China

B Unit, Building 4, 78 Xinglin St., Suzhou Industrial Park, 215123, China TEL: +86-512-68250001 FAX: +86-512-68096639 E-mail: suzhou@cn.tri.com.tw

Shanghai, China

Room 6C, Building 14, 470 Guiping Rd., Xuhui Dist., Shanghai, 200233, China TEL: +86-21-54270101 FAX: +86-21-64957923 E-mail: shanghai@cn.tri.com.tw

USA

832 Jury Court, Suite 4, San Jose, CA 95112 U.S.A TEL: +1-408-567-9898 FAX: +1-408-567-9288 E-mail: triusa@tri.com.tw

Europe

O'Brien Strasse 14 91126 Schwabach Germany TEL: +49-9122-631-2127 FAX: +49-9122-631-2147 E-mail: trieurope@tri.com.tw

Japan

2-9-9 Midori, Sumida-ku, Tokyo, 130-0021 Japan TEL: +81-3-6273-0518 FAX: +81-3-6273-0519 E-mail: trijp@tri.com.tw

Korea

No.207 Daewoo-Technopia, 768-1 Wonsi-Dong, Danwon-Gu, Ansan City, Gyeonggi-Do, Korea TEL: +82-31-470-8858 FAX: +82-31-470-8859 E-mail: trikr@tri.com.tw

Malaysia

C11-1, Ground Floor, Lorong Bayan Indah 3 Bay Avenue, 11900 Bayan Lepas Penang, Malaysia TEL: +604-6461171 E-mail: trimy@tri.com.tw